
Agilent P940xA/C Solid State PIN Diode Switches

P9402A 100 MHz to 8 GHz SPDT PIN switch P9402C 100 MHz to 18 GHz SPDT PIN switch P9404A 100 MHz to 8 GHz SP4T PIN switch P9404C 100 MHz to 18 GHz SP4T PIN switch

Technical Overview



- Minimize cross-talk with exceptionally high port-toport isolation of > 80 dB
- Optimize your system dynamic range with low insertion loss switches, 2.5 dB at 4 GHz, SP4T



Description

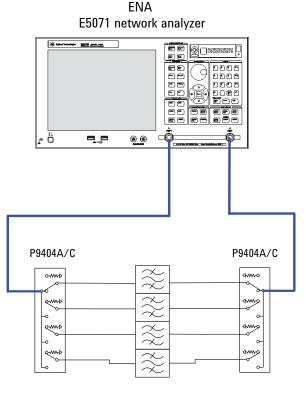
Agilent P940xA/C absorptive solid state switches, based on PIN diode technology, provide superior performance in terms of isolation, insertion loss and return loss across a broad operating frequency range. The P940xA/C are particularly suitable for high-speed RF and microwave switching applications in instrumentation, communication, radar, switch matrices as well as many other test systems.

The P9402A/C switches have a SPDT PIN diode individual control switch IC and discrete shunt pin diodes on the RF path. The discrete shunt pin diodes enhance the isolation between ports. The switch's individual control pin controls the port between the ON and OFF state. With these features, the switch provides good port match even when it is off. Hence, this SPDT switch has three switching states, switching between the common port and port 1 or port 2 or all ports Off.

The P9404A/C switches have a SP4T PIN diode switch IC and discrete shunt pin diodes on the RF path. The P9404A/C SP4T switches have five switching states, switching between the common port to any one of the 4 output ports or, all ports to the OFF state (terminated at 50 Ohm).

Application

Solid state switches can be used in a large number of applications, increasing system flexibility and simplifying system design. They are preferred in test systems where speed is critical.



Filter bank

Figure 1. Filter bank test setup

The figure above shows a typical test setup for filter bank testing. Two SP4T absorptive PIN switches are needed for the S parameter measurement with ENA. Mobile handset and semiconductor manufacturers use PIN switches because fast switching speeds are needed for high volume testing of filters e.g. SAW filters. P940xA/C are particularly suitable for the application due to two reasons; the low insertion loss optimizes the dynamic range, and TTL control enables the switches to be controlled easily, using +5V or 0V.

Specifications Specifications refer to the performance standards or limits against which the solid state switches are tested.

Typical characteristics are included for additional information only and they are not specifications. These are denoted as "typical", "nominal" or "approximate" and are printed in italic.

RF Specifications

SPDT

Model	P9402A	P9402C	
Frequency range	100 MHz to 8 GHz	100 MHz to 18 GHz	
Insertion loss	< 2.5 dB (100 MHz to 4 GHz)	< 3.5 dB (100 MHz to 8 GHz)	
	< 3.2 dB (4 GHz to 8 GHz)	< 4 dB (8 GHz to 18 GHz)	
Isolation	80 dB	80 dB	
Return loss (ON & Common Port)	> 15 dB	> 10 dB	
Return loss (OFF Port)	> 15 dB	> 10 dB	
Switching speed rise/fall ¹	380 ns (typical)	380 ns (typical)	
Characteristic impedance	50 Ω (nominal)	50 Ω (nominal)	
Connectors	SMA (f)	SMA (f)	

1. Switching speed is based on 50% TTL to 90% RF.

SP4T

Model	P9404A	P9404C
Frequency range	100 MHz to 8 GHz	100 MHz to 18 GHz
Insertion loss	< 2.5 dB (100 MHz to 4 GHz)	< 3.5 dB (100 MHz to 8 GHz)
	< 3.5 dB (4 GHz to 8 GHz)	< 4.5 dB (8 GHz to 18 GHz)
Isolation	80 dB	80 dB
Return loss (ON & Common Port)	> 15 dB	> 10 dB
Return loss (OFF Port)	> 15 dB	> 10 dB
Switching speed rise/fall ¹	450 ns (typical)	450 ns (typical)
Characteristic impedance	50 Ω (nominal)	50 Ω (nominal)
Connectors	SMA (f)	SMA (f)

1. Switching speed is based on 50% TTL to 90% RF.

Absolute maximum ratings

	P9402A/C		P9404A/C	
Parameters	MIN	MAX	MIN	MAX
RF input power (average)		+23 dBm		+27 dBm
V _{cc} DC Supply Voltage	+4.5 V	+5.5 V	+4.5 V	+5.5 V
V _{EE} DC Supply Voltage	–5.5 V	-4.5 V	–5.5 V	-4.5 V
CTRL input high voltage	+2.4 V	V _{cc}	+2.4 V	V _{cc}
CTRL input low voltage	–0.8 V	+0.8 V	–0.8 V	+0.8 V

Norminal current drawn for SPDT ¹		Norminal currer	Norminal current drawn for SP4T ²			
Conditions	+5V pin	-5V pin	Conditions	+5V pin	-5V pin	Remarks
Port 1 ON	30mA	25mA	Port 1 ON	90mA	30mA	Either port ON the current drawn at the pin is the same
Port 2 OFF	30mA	25mA	Port 2 OFF	90mA	30mA	Either port ON the current drawn at the pin is the same
Port 1 OFF	30mA	25mA	Port 3 OFF	90mA	30mA	Either port ON the current drawn at the pin is the same
Port 2 ON	30mA	25mA	Port 4 OFF	90mA	30mA	Either port ON the current drawn at the pin is the same
Port 1 and Port 2 OFF	60mA	0mA	All Port OFF	120mA	0mA	

1. Nominal current drawn on respective CTRL pin when Vcc is applied: 12uA

2. Nominal current drawn on respective CTRL pin when Vcc is applied: 8uA

Environmental Specifications

The P940xA/C PIN diode switches are designed to fully comply with Agilent Technologies' product operating environment specifications. The following summarizes the environmental specifications for these products.

Temperature

Operating -55 °C to +95 °C Storage -65 °C to +125 °C Cycling -65 °C to +150 °C, 10 cycles @ 20 °C per minute, 20 minutes dwell time per MIL-STD-833F, Method 1010.8, Condition C (modified)

Humidity

Operating 50% to 95% RH @ 40 °C, one 24 hour cycle, repeated 5 times Storage < 90% RH @ 65 °C for 24 hours

Mechanical Dimensions

Shock

Half-sine, 1000 G @ 0.5 ms, 3 shock pulses per orientation, 18 total smoothed per MIL-STD-833F, Method 2002.4, Condition B (modified)

Vibration

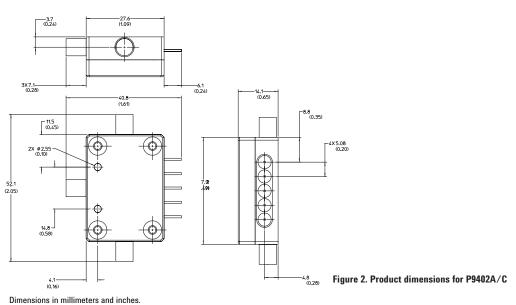
Broadband, 50 to 2000 Hz, 7.0 G rms, 15 minutes, per MIL-STD-833F, random Method 2026-1 (modified)

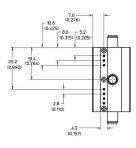
Altitude

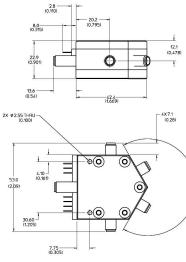
Storage < 15,300 meters (50,000 feet)

ESD immunity

Direct discharge 2.5 kV per IEC 61000-4-2 Air discharge 3.5 kV per IEC 61000-4-2



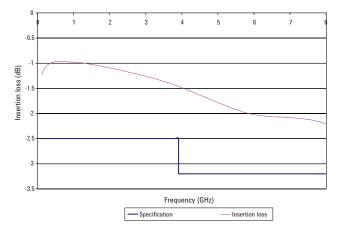




Model	Weight
P9402A/C	50 g
P9404A/C	105 g

Figure 3. Product dimensions for P9404A/C

Typical performance



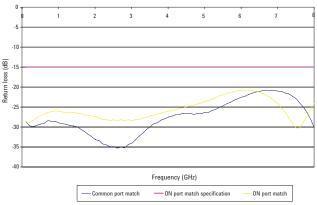
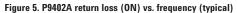


Figure 4. P9402A insertion loss vs. frequency (typical)



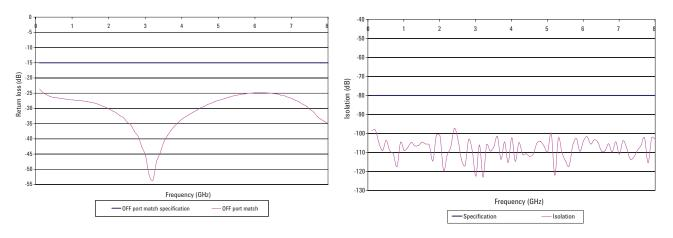
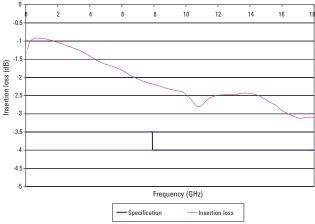

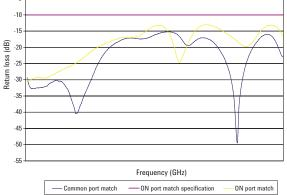




Figure 7. P9402A isolation vs. frequency (typical)





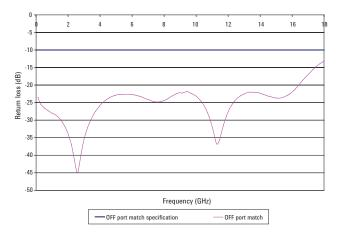


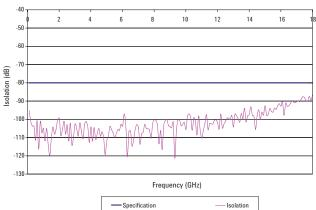
14

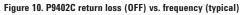
16

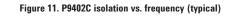


Figure 9. P9402C return loss (ON) vs. frequency (typical)









2

-10

-15 Return loss -20

-25

-30

-35

-40

-40

(qB)

3

4

Frequency (GHz)

----- ON port match specification

5

6

7

ON port match

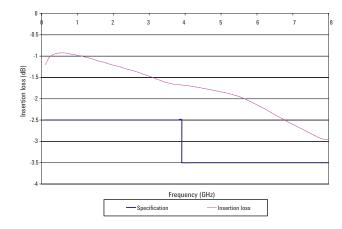


Figure 12. P9404A insertion loss vs. frequency (typical)

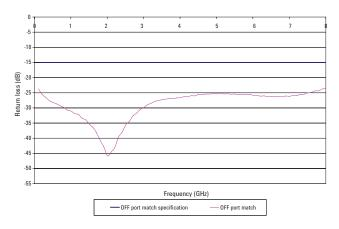
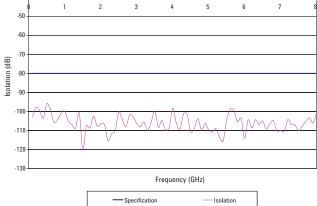


Figure 13. P9404A return loss (ON) vs. frequency (typical))

---- Common port match



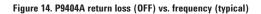
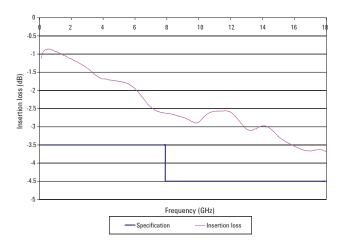


Figure 15. P9404A isolation vs. frequency (typical)



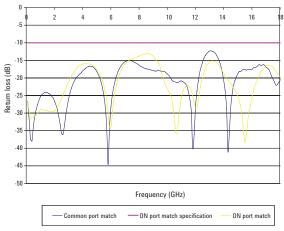


Figure 16. P9404C insertion loss vs. frequency (typical)



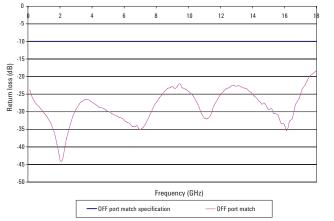
6

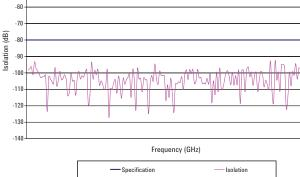
-40

-50

2

4





8


10

12

14

16

Figure 18. P9404C return loss (OFF) vs. frequency (typical)



Ordering Information

P9402A 100 MHz to 8 GHz SPDT PIN Switch P9402C 100 MHz to 18 GHz SPDT PIN Switch P9404A 100 MHz to 8 GHz SP4T PIN Switch P9404C 100 MHz to 18 GHz SP4T PIN Switch

www.agilent.com/find/mta

Related Literature

Selecting the right switch technology for your application, literature number 5989-5189EN

Agilent Email Updates

www.agilent.com/find/emailupdates

Get the latest information on the products and applications you select.



Agilent Advantage Services is committed to your success throughout your equipment's lifetime. To keep you competitive, we continually invest in tools and processes that speed up calibration and repair and reduce your cost of ownership. You can also use Infoline Web Services to manage equipment and services more effectively. By sharing our measurement and service expertise, we help you create the products that change our world.

www.agilent.com/find/advantageservices



www.agilent.com/quality

www.agilent.com www.agilent.com/find/mta

For more information on Agilent Technologies' products, applications or services, please contact your local Agilent office. The complete list is available at:

www.agilent.com/find/contactus

Americas

(877) 894 4414
(11) 4197 3500
01800 5064 800
(800) 829 4444

Asia Pacific

1 800 629 485
800 810 0189
800 938 693
1 800 112 929
0120 (421) 345
080 769 0800
1 800 888 848
1 800 375 8100
0800 047 866
(65) 375 8100

Europe & Middle East

Belgium	32 (0) 2 404 93 40
Denmark	45 70 13 15 15
Finland	358 (0) 10 855 2100
France	0825 010 700*
	*0.125 €/minute
Germany	49 (0) 7031 464 6333
Ireland	1890 924 204
Israel	972-3-9288-504/544
Italy	39 02 92 60 8484
Netherlands	31 (0) 20 547 2111
Spain	34 (91) 631 3300
Sweden	0200-88 22 55
United Kingdom	44 (0) 131 452 0200

For other unlisted countries: www.agilent.com/find/contactus

Revised: June 8, 2011

Product specifications and descriptions in this document subject to change without notice. © Agilent Technologies, Inc. 2009, 2010, 2011 Published in USA, June 28, 2011 5989-6695EN

